Data Sheet – BAScontrol20



BAScontrol20 — 20-point BACnet/IP Sedona Unitary Controller

The BAScontrol20 is a 20-point unitary controller which supports BACnet/IP and Sedona Framework using an Ethernet connection. The controller complies with the B-ASC device profile having a convenient mix of 8 universal inputs, 4 binary inputs, 4 analog outputs and 4 relay (20R) or triac (20T) outputs. Unique to the unit are 48 web components which link Sedona wire sheet readable/writeable data to web pages, and 24 virtual points which link Sedona wire sheet readable/writeable data to a BACnet client. The device is fully web page-configurable, and freely programmable using Sedona's drag-and-drop programming methodology of assembling components onto a wire sheet to create applications. The unit can be programmed using Niagara Workbench AX or a third-party Sedona programming tool such as Sedona Application Editor (SAE). Rugged design, low profile, and wide temperature operation make it suitable for indoor or outdoor use. To download the free Sedona Application Editor, visit: www.ccontrols.com/sae. For more information about Sedona, SAE, kits, components, and programming download the Sedona Reference Manual at: www.ccontrols.com/sedona.

Versatile Control Device — Unitary controller or remote Ethernet I/O

- BACnet/IP compliant with a B-ASC device profile
- Resident Sedona Virtual Machine (SVM)
- Programmable via Workbench AX or Sedona Editor
- Configurable with a common web browser
- Direct connection to Ethernet network
- NTP or manually-settable real-time clock
- COV subscriptions 14 binary and 2 analog
- Outdoor temperature operation -40°C to +75°C

Flexible Input/Output — 20-points of physical I/O

ONTROLS

- Eight configurable universal inputs: Thermistor, resistance, analog voltage, binary input, pulse inputs (4 max)
- Four contact closure inputs
- Four analog voltage outputs

CONTEMPORARY

• Four relay or triac outputs (model specific)



BASC20-R has four relay outputs





BAScontrol20 — Overview

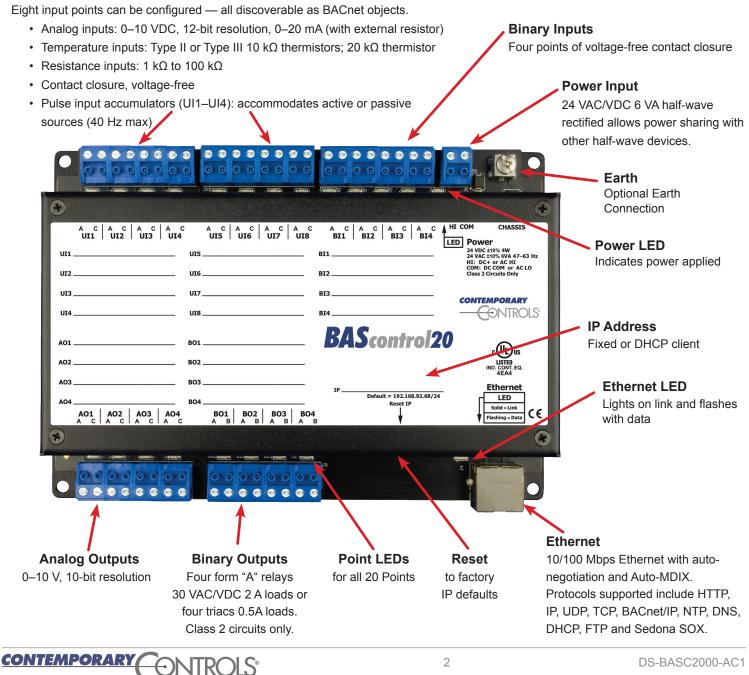
The BAScontrol20 utilizes a powerful 32-bit ARM7 processor with 512 kB of flash memory plus a 16 Mbit serial flash file system for storing configuration data and an application program.

By operating at the BACnet/IP level, the BAScontrol20 can share the same Ethernet network with supervisory controllers and operator workstations. The unit can be configured for a fixed IP address or can operate as a DHCP client receiving its IP address from a DHCP server. A real-time clock with a supercap backup allows for creating local schedules.

A 10/100 Mbps Ethernet port supports protocols such as BACnet/IP, Sedona SOX, HTTP and FTP. Configuration of universal inputs and virtual points can be accomplished using web pages. Type II and type III 10 k Ω thermistor curves and a 20 k Ω thermistor curve are resident in the unit. Current inputs can be measured using external resistors. Contact closures require a voltage-free source. Binary inputs and outputs as well as analog outputs require no configuration. The unit is powered from either a 24VAC/VDC source.

Universal Inputs

Eight input points can be configured — all discoverable as BACnet objects.

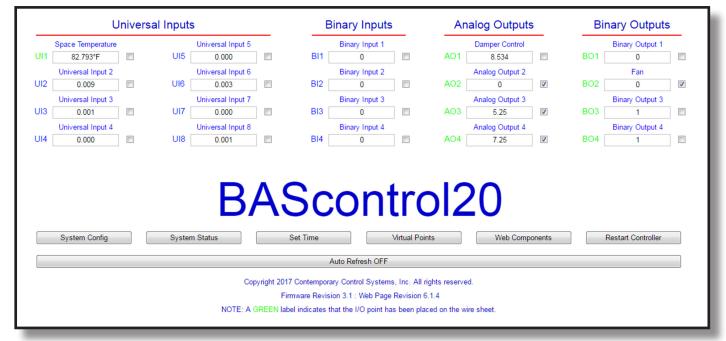


Web Page Configuration — Main Page and System

Access to the web pages is intended for the installer or skilled technicians. In order to access any of the web pages authentication is required. The default IP address is 192.68.92.68 and the default User Name and Password is admin/admin. Once on the main page, the System Configuration button can be clicked.

The main web page provides an overview of all real points plus access to other web pages. To configure a

point, click on the point and a configuration page will appear. To observe the updated data for each point, click Auto Refresh button to ON. Point values can be temporarily forced by checking the box adjacent to the point and entering a value into the point's text box (make sure Auto Refresh button is OFF). The value will remain forced until the box is unchecked or the unit power cycled. Care must be exercised when forcing values into points.



The IP settings can be changed to the desired values. Either DHCP or a static IP address can be selected. If a static address is desired, enter the value along with the network mask and gateway address. If domain addresses are required, for using NTP enter in the Primary and Secondary DNS addresses.

BACnet device data must be entered when using BACnet. Make sure the Device Instance and Device Object Name are both unique over the complete BACnet Internetwork.

Either BACnet or Sedona protocols or both can be selected.

Authentication credentials can be changed from the default values.

IP C	Configuration	BACnet Devi	ce Configuration
IP Mode	Static IP	 Device Object Name 	BAScontrol20
IP Address	10.0.13.9	Device Instance	21309
Netmask	255.255.240.0	UDP Port	47808
Gateway	10.0.0.1	BBMD IP Address	0.0.0.0
Primary DNS	8.8.8.8	BBMD Reg Time	100
Secondary DNS	8.8.4.4		
		BACnet/IP Sedona FTP □	
		Authe	entication
		User Name	admin
		Password	•••••
		Close	Submit
		NOTE: You must click the Subm	it button to store any changes.
		Changes will not take effect until the can restart the controlle	

Web Page Configuration — Channel, Time and Web Components

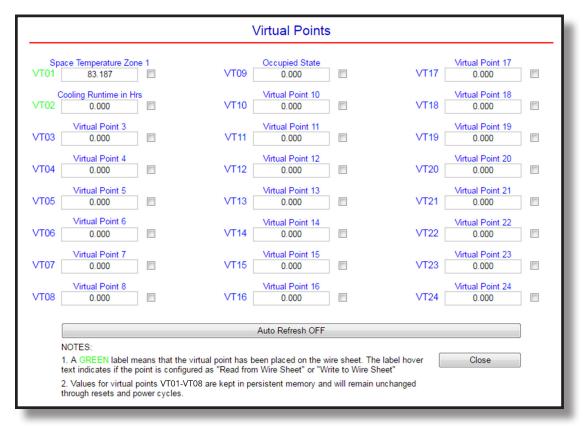
	BAS Channel Configuration
Channel Type	Therm 10kT3 • UI1
Temperature Offset	-1.3
Temperature Units	Fahrenheit Out of Bounds Value 77
	BACnet Object Configuration
Object Instance	1
Object Name	Space Temperature
Object Type	Analog Input
Object Description	Space Temperature
Units	DEGREES_FAHRENHEIT
COV Increment	0 Close Submit

	System Time	NTP	Configuration
Year	2017		VTP Enabled
Month	May	NTP Server	pool.ntp.org
Day	31 💌	Time Zone	Central:UTC-6
Hour	5 PM 👻	NTP Refresh (Days)	1
Minute	16		NTP Success
	Manual Time Set	DST	Configuration
			📄 DST Enabled
			DST ON DST OFF
		Month	March Novembe
		Day of Month	2nd SUN 💌 1st SUN 💌
		Hour	2 AM 💌 2 AM 💌
	Close		Submit

The BAS Channel should be configured first. Universal inputs must first be defined which may lead to more requests for information. Once the BAS Channel is configured, the BACnet Object Configuration can be accomplished. Although the BACnet Object Instance is predefined, the Object Name can be entered and Units can be selected with the drop-down. The COV Increment can be specified for those channels intended for COV reporting by the BACnet client device. Time and date can be set manually or with the help of a NTP server if access to the Internet is possible. Daylight Savings Time can also be supported. Manually-set time is backed up for seven days through the use of a supercap in the event of power loss. If accessing an NTP server using domain names, make sure the DNS servers are specified in the System Configuration screen.

Separate web pages allow for the configuration of up to 48 web components. Web components provide a means to write and read data to and from Sedona wire sheets without the need of a Sedona or BACnet tool. A web component configured as a wire sheet input can have its input range restricted to minimum and maximum values eliminating the need to add limit detection within the wire sheet logic. Web components are ideal for simplified control logic configuration.

	Description	Value	Wire Sheet	Min	Max
WC01	Space Temperature (SpcTmp)	83.382370	Output		
WC02	Occupied Damper (OccDmp)	1.000000	Output		
WC03	Default Web Component 3	0.000000	Input	0.000000	100.000000
WC04	Default Web Component 4	0.000000	Input	0.000000	100.000000
WC05	Default Web Component 5	0.000000	Input	0.000000	100.000000
WC06	Default Web Component 6	0.000000	Input	0.000000	100.000000
WC07	Default Web Component 7	0.000000	Input	0.000000	100.000000
WC08	Default Web Component 8	0.000000	Input	0.000000	100.000000



The 24 virtual points are viewable from a separate web page.

	System Status	
Firmware Revision	MAC Address	Available Memory
3.1.23	00:50:DB:01:74:66	27200
	Custom Marcana Lan	
	System Message Log	
BAScontrol20 : 3.1.23 : May 23 Free memory: 98520	2017 : 09:00:51	
Watchdog timer enabled		
Refreshing chn_data.xmldone		
Low memory limit= 8192		
Creating object name and instar Reading binary object data file		
IP Addr: 10.0.13.9	done	
IP Mask: 255.255.240.0		
IP Gate: 10.0.0.1		=
Start ResponderOK		
bacnet-ip : 3.1.23 : May 23 201 SVM starting; 46304 bytes free	17 : 09:00:34	
Running SVM in platform mode		
Sedona VM 1.2.28		
buildDate: May 23 2017 09:00:48	8	
endian: little		
blockSize: 4		
refSize: 4		
Network initialized		
RTC Time: Wed May 31 15:51:11 2		
RTC Time: Wed May 31 15:51:11 2 Clear Message Log	Close	Refresh

The System Status page provides information on the controller.

CONTEMPORARY

lacksquare

11K(

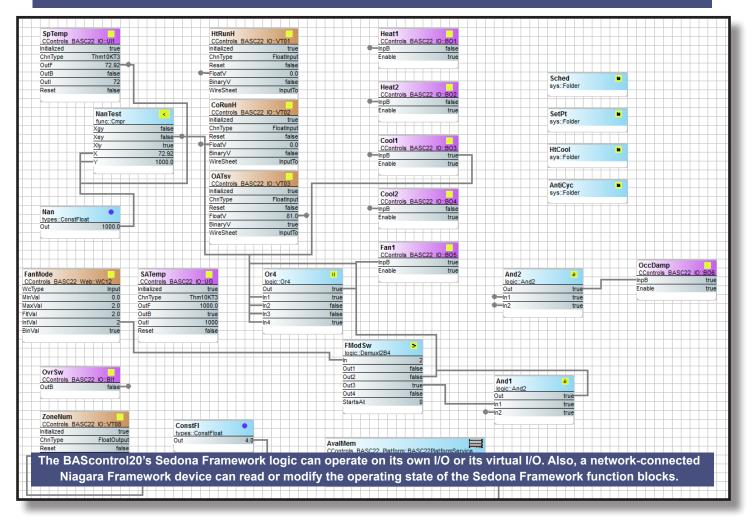
S



Powered by a Sedona Virtual Machine — for Implementing Control

The BAScontrol20 incorporates Sedona Virtual Machine (SVM) technology developed by Tridium. Using Niagara Workbench AX or Contemporary Controls' Sedona Application Editor, a system integrator can develop a control application using Sedona's powerful drag-and-drop visual programming methodology. Once developed, the program remains stored in the BAScontrol20 and executes by way of the SVM. The application can run standalone in the BAScontrol20 or it can interact with a program in a Tridium JACE supervisory controller over Ethernet. The number of potential applications is only limited by the imagination of the systems integrator. The BAScontrol20 includes Tridium's Sedona 1.2 kits of components — and Contemporary Controls' productspecific and non-product-specific kits. The BAScontrol20 IO Kit components provide 20 physical points, 24 virtual points and four retentive counters. The BAScontrol20 Web Kit has 48 components that share data with webpages. Input components receive data from hosted webpages. Output components send data to hosted webpages. The Contemporary Controls' Function kit provides additional components for increased flexibility.

The free Sedona Application Editor, Workbench AX, or a third-party Sedona tool can be used to program Sedona applications running on the BAScontrol 20.



Contemporary Controls' Developed Sedona Components

BAScontrol20 I/O Kit BAScontrol20 platform specific components	A01 – A04 BI1 – BI4 B01 – B06 ScanTim UI1 – UI4 UI5 – UI8 UC1 – UC4 VT01 – VT08 VT09 – VT24	Binary input – binary input point Binary output – binary output point Scan time monitor – records the min, max and average scan times Universal input – binary, analog voltage, thermistor, resistance or accumulator Universal input – binary, analog voltage, thermistor or resistance Retentive universal counters – up/down retentive counters
BAScontrol20 Web Kit BAScontrol20 platform specific components	WC01 – WC48	Web components – share wire sheet data with the BAScontrol20 web pages
Contemporary Controls Function Kit Common to Sedona 1.2 compliant controllers	Cand2 Cand4 Cand6 Cand8 Cmt Cor2 Cor4 Cor6 Cor8 CtoF Dff FtoC HLpre PsychrE PsychrS SCLatch	Psychrometric Calculator – SI Units

Tridium's Sedona 1.2 Components

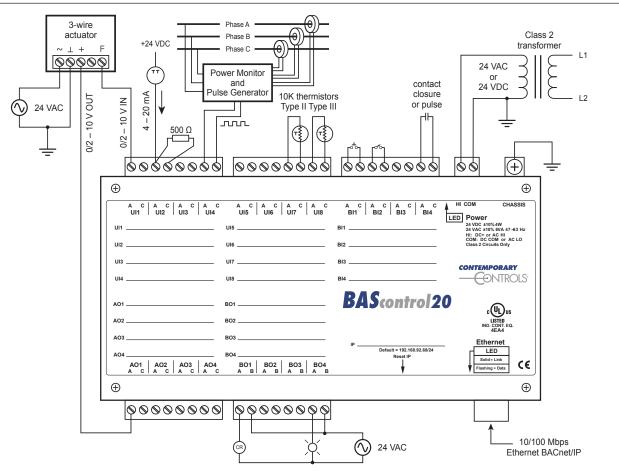
The HVAC Group operations that facilitate control	LSeq ReheatSeq Reset Tstat	Linear Sequencer — bar graph representation of input value Reheat sequence — linear sequence up to four outputs Reset — output scales an input range between two limits Thermostat — on/off temperature controller
The Scheduling Group scheduling operations based upon time of day	DailySc DailyS1 DateTime	Daily Schedule Boolean — two-period Boolean scheduler Daily Schedule Float — two-period float scheduler Time of Day — time, day, month, year
The Function Group convenient functions for developing control schemes	Count Freq Hysteresis IRamp Limiter Linearize LP Ramp SRLatch TickTock	Comparison math — comparison (<=>) of two floats Integer counter — up/down counter with integer output Pulse frequency — calculates the input pulse frequency Hysteresis — setting on/off trip points to an input variable IRamp — generates a repeating triangular wave with an integer output Limiter — Restricts output within upper and lower bounds Linearize — piecewise linearization of a float LP — proportional, integral, derivative (PID) loop controller Ramp — generates a repeating triangular or sawtooth wave with a float output Set/Reset Latch — single-bit data storage Ticking clock — an astable oscillator used as a time base Float counter — up/down counter with float output
The Priority Group prioritizing actions of Boolean, Float and Integer variables	PrioritizedBool PrioritizedFloat PrioritizedInt	· · · · · · · · · · · · · · · · · · ·
The Types Group variable types and conversion between types	ConstFloat ConstInt F2B F2I I2F L2F WriteBool WriteFloat	Boolean constant — a predefined Boolean value Float constant — a predefined float variable Integer constant — a predefined integer variable Float to binary decoder — float to 16-bit binary conversion Float to integer — float to integer conversion
The Logic Group logical operations using Boolean variables	And2 And4 ASW ASW4 B2P BSW Demuxl2B4 ISW Not Or2 Or4	Binary to pulse — simple mono-stable oscillator (single-shot) Boolean switch — selection between two Boolean variables Four-output Demux — integer to Boolean de-multiplexer
The Timing Group time-based components	DlyOn OneShot	Off delay timer — time delay from a "true" to "false" transition of the input On delay timer — time delay from an "false" to "true" transition of the input Single Shot — provides an adjustable pulse width to an input transition Timer — countdown timer
The Math Group math-based components	Add4 Avg10 AvgN Div2 FloatOffset Max MinMax Mul7 Mul4 Neg Round Sub2 Sub4	Two-input addition — results in the addition of two floats Four-input addition — results in the addition of four floats Average of 10 — sums the last ten floats while dividing by ten thereby providing a running average Average of N — sums the last N floats while dividing by N thereby providing a running average Divide two — results in the division of two float variables Float offset — float shifted by a fixed amount Maximum selector — selects the greater of two inputs Minimum selector — selects the lesser of two inputs Min/Max detector — records both the maximum and minimum values of a float Multiply two — results in the multiplication of two floats Multiply four — results in the multiplication of four floats Negate — changes the sign of a float Round — rounds a float to the nearest N places Subtract two — results in the subtraction of two floats Time average — average value of float over time

Data Sheet – BAScontrol20

BACnet Protocol Implementation Conformance (PIC) Statement

	NTROLS [®]	
BAScontrol20 BACnet/IP Sedona Field Controll	er	
BACnet Protocol Imp	plementation Conformance	Statement (Annex A)
Product Name:BAScontrolProduct Model Number:BASC-20R	ary Controls 20 and BASC-20T Firmware Revision: 3.1.2 BACnet I	Protocol Revision: 3 ws a direct connection to Ethernet without the
need of a BACnet router BACnet Standardized Device Profile (Annex I BACnet Operator Workstation (B-OW BACnet Building Controller (B-BC) BACnet Advanced Application Control	_): S) ⊠ BACnet Applic □ BACnet Smart	
DS-WP-B Data Sharing — WriteProperty – DS-RPM-B Data Sharing — ReadPropertyl DS-COV-B Data Sharing — ChangeOfValu Segmentation Capability: Able to transmit segmented messages Able to receive segmented messages Standard Object Types Supported:	B DM-DOB-B Device Manage Multiple – B DM-DCC-B Device Manage	ment — Dynamic Device Binding – B ment — Dynamic Object Binding – B ment — Device Communication Control – B ent — Time Synchronization – B
Object Type Supported	Can Be Created Dynamically	Can Be Deleted Dynamically
Analog Input Analog Output	No No	No No
Analog Value	No	No
Binary Input	No	No
Binary Output	No	No
Binary Value	No	No
Device No optional properties are supported.	No	No
Data Link Layer Options: ⊠ BACnet IP, (Annex J) ⊠ BACnet IP, (Annex J), Foreign Device	🗌 Point-To-Po	e (Clause 9), baud rate(s): nt, EIA 232 (Clause 10), baud rate(s):
 ☐ ISO 8802-3, Ethernet (Clause 7) ☐ ANSI/ATA 878.1, EIA-485 ARCNET (Clause 9), baud rate(s): Device Address Binding: Is static device binding supported? (This is devices.) ☐ Yes imes No 	ause 8), baud rate(s): ConTalk, (Cl Contact, (Cl Contact, Cl Con	nt, modem, (Clause 10), baud rate(s): ause 11), medium: ation with MS/TP slaves and certain other
 ☐ ANSI/ATA 878.1, EIA-485 ARCNET (Clauding MS/TP master (Clause 9), baud rate(s): Device Address Binding: Is static device binding supported? (This is devices.) ☐ Yes ☑ No 	ause 8), baud rate(s): Currently necessary for two-way communic currations, e.g., ARCNET-Ethernet-MS/TP, or ar IP ice (BBMD)	ause 11), medium: ation with MS/TP slaves and certain other
 ANSI/ATA 878.1, EIA-485 ARCNET (Cla MS/TP master (Clause 9), baud rate(s): Device Address Binding: Is static device binding supported? (This is devices.) Yes No Networking Options: Router, Clause 6 – List all routing config Annex H, BACnet Tunnelling Router ove BACnet/IP Broadcast Management Dev Does the BBMD support registrations Character Sets Supported: Indicating support for multiple character set	ause 8), baud rate(s): Currently necessary for two-way communic urations, e.g., ARCNET-Ethernet-MS/TP, or ar IP ice (BBMD) by Foreign Devices? Yes No	ause 11), medium: ation with MS/TP slaves and certain other etc. rted simultaneously. 359-1
 ANSI/ATA 878.1, EIA-485 ARCNET (Cla MS/TP master (Clause 9), baud rate(s): Device Address Binding: Is static device binding supported? (This is devices.) Yes No Networking Options: Router, Clause 6 – List all routing config Annex H, BACnet Tunnelling Router ove BACnet/IP Broadcast Management Dev Does the BBMD support registrations Character Sets Supported: Indicating support for multiple character set	ause 8), baud rate(s): □ LonTalk, (Cl □ Other: currently necessary for two-way communic purations, e.g., ARCNET-Ethernet-MS/TP, or ar IP ice (BBMD) by Foreign Devices? □ Yes □ No is does not imply that they can all be suppor Microsoft [™] DBCS □ ISO 8: 1646 (UCS-4) □ JIS C	ause 11), medium: ation with MS/TP slaves and certain other etc. rted simultaneously. 359-1 6226

Wiring Diagram



Dimensions (all dimensions are in mm)

A C A C A UI1 UI2 UI	C A C A C A C 3 UI4 UI5 UI6	A C A C A C A C A C UI7 UI8 BI1 BI2 BI3			
UI1	UI5	вн	LED Power 24 VDC ±10% 4W 24 VAC ±10% 6VA 47 -63 Hz HI: DC+ or AC HI COM: DC COM or AC LO		
UI3	UI7	BI3	CONTEMPORARY		
UI4		DAC .	Continois	120 -	
A01	B01 B02				
A03	BO3	IP Default = 192.16	Ethernet		
A04 A01 A02 A0 A C A C A		Reset	Solid = Link Flashing = Data		

Specifications

Universal Inputs (Points UI1 through UI8)

Configured As	Characteristics
Analog input	0–10 VDC or 0–20 mA (with external resistor). Input impedance 1 M Ω on voltage.
Temperature input	Type II 10 kΩ thermistors: –10° to +190 °F (–23.3° to +87.8°C)
	Type III 10 k Ω thermistors: –15° to +200 °F (–26.1° to +93.3°C)
	20 k Ω thermistors: 15° to 215° F (-9° to +101° C)
Contact closure input	Excitation current 0.5 mA. Open circuit voltage 12 VDC. Sensing threshold 3 VDC (low) and 7 VDC (high). Response time 20 ms.
Pulse input (Points UI1–UI4)	0–10 VDC for active output devices 0–12 VDC for passive devices (configured for internal pull-up resistor) 40 Hz maximum input frequency with 50% duty cycle. Adjustable high and low thresholds.
Resistance	1 kΩ -100 kΩ range

Binary Inputs (Points BI1 through BI4)

Contact closure	Excitation current 1.2 mA. Open circuit voltage 12 VDC	
	Sensing threshold 3 VDC (low) and 7 VDC (high). Response time 20 ms	

Analog Outputs (Points A01 through A04)

Analog output	0–10 VDC. 10-bit resolution. 4 mA maximum
---------------	---

Binary Outputs (Points BO1 through BO4) (Class 2 circuits only — requires external power source)

Model BASC-20R	Normally open relay contacts. 30 VAC/VDC 2 A	/	
Model BASC-20T	Isolated triacs. 30 VAC 0.5 A	RoHS√	

Regulatory Compliance

CE Mark; CFR 47, Part 15 Class A; RoHS UL 508, C22.2 No. 142-M1987

Functional

Ethernet

Compliance	IEEE 802.3
Protocols supported	BACnet/IP, Sedona SOX, HTTP and FTP
Data rate	10 Mbps, 100 Mbps
Physical layer	10BASE-T, 100BASE-TX
Cable length	100 m (max)
Port connector	Shielded RJ-45
LED	Green = Link established
	Flash = Link activity

Electrical

Input (DC or AC)	DC	AC
Voltage (V, ± 10%)	24	24
Power	4 W	6 VA
Frequency	N/A	47–63 Hz

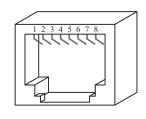


0

Specifications (continued)

Environmental/Mechanical

Operating temperature Storage temperature Relative humidity Protection Weight -40°C to +75°C -40°C to +85°C 10–95%, noncondensing IP30 0.6 lbs. (.27 kg)



RJ-45 Pin Assignments

10BASE-T/100BASE-TX

Terminal	Usage	
1	TD +	
2	TD –	
3	RD +	
6	RD –	
Other pins	Not Used	

Electromagnetic Compatibility

Standard	Test Method	Description	Test Levels
EN 55024	EN 61000-4-2	Electrostatic Discharge	6 kV contact & 8 kV air
EN 55024	EN 61000-4-3	Radiated Immunity	10 V/m, 80 MHz to 1 GHz
EN 55024	EN 61000-4-4	Fast Transient Burst	1 kV clamp & 2 kV direct
EN 55024	EN 61000-4-5	Voltage Surge	2 kV L-L & 2 kV L-Earth
EN 55024	EN 61000-4-6	Conducted Immunity	10 Volts (rms)
EN 55024	EN 61000-4-11	Voltage Dips & Interruptions	1 Line Cycle, 1 to 5 s @ 100% dip
EN 55022	CISPR 22	Radiated Emissions	Class A
EN 55022	CISPR 22	Conducted Emissions	Class B
CFR 47, Part 15	ANSI C63-4	Radiated Emissions	Class A

Ordering Information

Model BASC-20R

BASC-20T

Description

BAScontrol20 BACnet Server 20-Point 4 Relays BAScontrol20 BACnet Server 20-Point 4 Triacs

United States

Contemporary Control Systems, Inc. 2431 Curtiss Street Downers Grove, IL 60515 USA

Tel: +1 630 963 7070 Fax:+1 630 963 0109

info@ccontrols.com

China

Contemporary Controls (Suzhou) Co. Ltd 19F, Metropolitan Towers, No.199 Shishan Road, Suzhou New District, 215009 China

Tel: +86 512 68095866 Fax: +86 512 68093760

info@ccontrols.com.cn

United Kingdom

Contemporary Controls Ltd 14 Bow Court Fletchworth Gate Coventry CV5 6SP United Kingdom

Tel: +44 (0)24 7641 3786 Fax:+44 (0)24 7641 3923

ccl.info@ccontrols.com

Germany

Contemporary Controls GmbH Fuggerstraße 1 B 04158 Leipzig Germany

Tel: +49 341 520359 0 Fax: +49 341 520359 16

ccg.info@ccontrols.com

www.ccontrols.com